

The CIS Ombudsman's Webinar Series:

Engagement with USCIS on the Streamlined, Fee-Exempted Re-parole Application Process for Certain Afghan Nationals

June 27, 2023



Disclaimer



Today's engagement material is intended solely as informational. It is not intended to, does not, and may not be relied upon to create or confer any right(s) or benefits(s), substantive or procedural, enforceable at law by any individual or other party in benefit applications before DHS, in removal proceedings, in litigation with the United States, or in any other form or manner. This material does not have the force of law, or of a DHS directive.

If you are a member of the media, please reach out to the DHS Office of Public Affairs at Mediainquiry@hq.dhs.gov



Opening Remarks



Nathan Stiefel, Acting CIS Ombudsman



Today's Speakers



- Emilie Hyams, Deputy Chief of Staff, USCIS
- Mark Ludeking, Senior Advisor, Office of Policy & Strategy, USCIS
- Andrea Crane, Refugee Program Eligibility Specialist, Refugee Policy Unit,
 Division of Policy and Procedures, Office of Refugee Resettlement (ORR)
- Quinn Andrus, Management and Program Analyst, Digital Services Division, External Affairs Directorate, USCIS





Emilie Hyams, Deputy Chief of Staff, USCIS



Pending Applications

Citizenship and Immigration Services Ombudsman

Asylum and Green Card Filings

Pending asylum applications

Pending Green Card applications

14,000

12,400

If eligible, USCIS will extend parole and work authorization for two years for Afghan parolees who:

- Have a pending application for asylum or adjustment of status (AOS) to lawful permanent resident, including derivatives; or
- Apply for asylum or AOS before their initial parole expires.

These individuals do not need to apply for re-parole.



No Other Filings and TPS



Have applied for no immigration benefit

Pending Temporary
Protected Status
applications

19,100

14,600

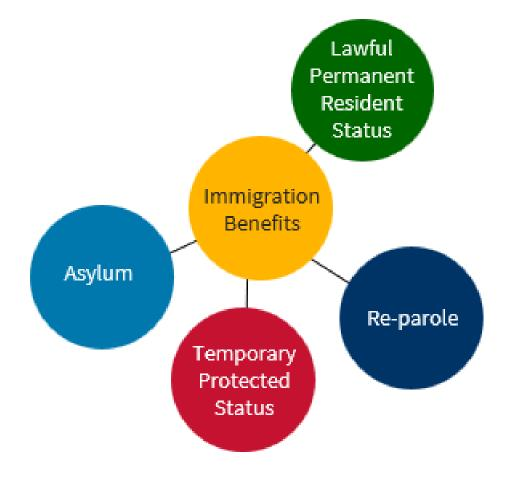
As of June 8, 2023, eligible Afghan nationals can apply for re-parole and employment authorization for a two-year period of parole under a new streamlined, fee-exempted process, online or via paper application.



Multiple Immigration Pathways



- **Parole** does not lead to immigration status; it does not lead to lawful permanent resident status or U.S. citizenship.
- Noncitizens may pursue multiple immigration benefits at the same time.







Mark Ludeking, Senior Advisor, Office of Policy & Strategy, USCIS



Re-Parole Overview



- June 8, 2023: New streamlined, fee-exempted re-parole application process opens.
 - o Process only available to individuals filing between June 8, 2023, and July 31, 2024.
 - Two filing options available: Online (<u>my.uscis.gov</u>) and on paper.
- Afghans are eligible to apply under the new streamlined, fee-exempted application process if paroled into the U.S. on or after July 31, 2021, and have "OAR" or "PAR" Class of Admission on Form I-94, Arrival/Departure Record.
 - View and print your Form I-94 at <u>i94.cbp.dhs.gov</u>
 - Contact CBP at <u>oawi94adjustments@cbp.dhs.gov</u> with questions about your Class of Admission.



Re-Parole Overview



Employment Authorized Incident to Parole

Afghan parolees with an OAR or PAR Class of Admission who have Afghanistan as the country of citizenship on Form I-94 are employment authorized incident to parole.

- Eligible parolees do not have to wait for a new EAD to arrive to begin working legally in the U.S.
- Unexpired Form I-94 can be presented to employers as an identity document and employment authorization for purposes of Form I-9, Employment Eligibility Verification for 90 days from the date of hire (or, in the case of reverification, the date employment authorization expires).
- After the 90 days, parolees must present an EAD or unrestricted Social Security card and acceptable List B identity document from the Form I-9 Lists of Acceptable Documents (such as a state-issued driver's license or identification card).



What You Need to Know...



About the New Streamlined Application Process for Eligible Afghans

What form should I use?

Form I-131, Application for Travel Document

How much is the filing fee?

There is no filing fee.

Automatic fee exemption. No fee waiver required.

Can I request employment authorization?

Yes, by using Form I-131.

Do not submit Form I-765, Application for Employment Authorization.

Do I need to submit any other forms?

No.

Do not submit Form I-134, Declaration of Financial Support.

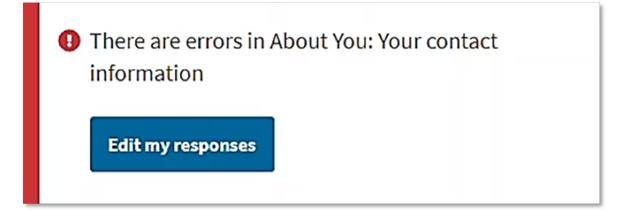


Why Apply for Re-Parole Online



By applying online, you can prevent common mistakes seen on paper-filed forms.

- Missing signature, missing pages, incomplete forms... These mistakes may be why some forms are rejected.
- To apply online, create a free USCIS online account at <u>my.uscis.gov</u>.

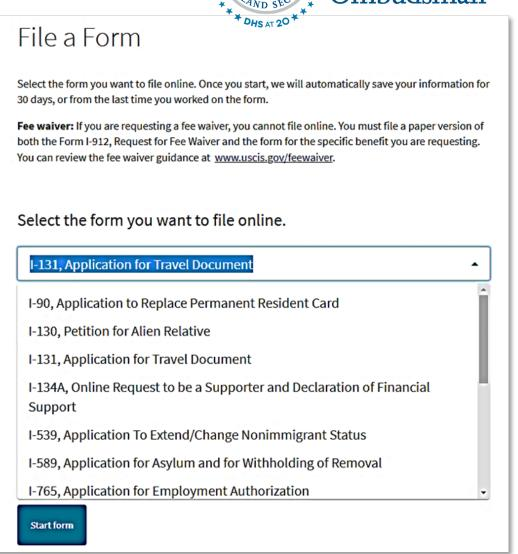


Online Filing Application Process

Citizenship and Immigration Services Ombudsman

Use the <u>online</u> Form I-131 to apply for re-parole and request employment authorization at the same time.

- Do not submit other forms.
- Fee exemption automatically applies.



Requesting Re-Parole Online



To request re-parole for yourself under this new process, you <u>must</u> select:

- I am outside the United States, and I am applying for an Advance Parole Document.
- For minor children, select this option to receive the fee exemption.

What type of application are you applying for?

Note: If you are an Afghan parolee seeking re-parole and requesting an EAD, you must select the option that indicates you are outside the United States and applying for an Advance Parole Document.



You can file your request online only for certain application types

If your application type does not appear as an option, you must file a <u>paper Form I-131</u>. If you submit online and are not eligible for one of the application types listed as an option, your application may be denied.

- I am outside the United States, and I am applying for an Advance Parole Document
- I am applying for an Advance Parole Document for a person who is outside the United States

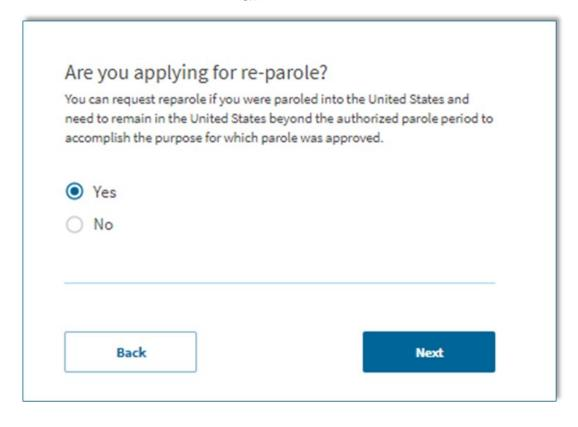


Requesting Re-Parole Online



Select 'Yes' to the question, "Are you applying for re-parole?"

- By selecting "Yes," you are requesting reparole if you were paroled into the United States and need to remain here beyond your initial authorized parole period.
- For minor children, select this option to receive the fee exemption.



- ✓ Minors will need their own USCIS online account and a unique email address.
- ✓ Parents or legal guardians may sign on behalf of a minor child under the age of 14. Children under the age of 14 may also sign for themselves.



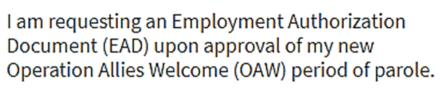
Employment Authorization Document

Renewal Through the Online Form I-131

- To request renewal of an Employment Authorization Document (EAD), select 'Yes' to request one.
- You will receive a Form I-131 receipt notice, but the built-in EAD functionality will not generate a separate receipt.
- You do not need to submit Form I-765 or Form I-134, or any other forms such as a fee waiver.

Do not email the International Organization for Migration (IOM) to inquire about a pending EAD. IOM only helped to distribute initial EADs under Operation Allies Welcome.










Next



Paper Filing Application Process



- Use the <u>paper</u> Form I-131 to apply for re-parole and request employment authorization at the same time.
 - Do not submit other forms.
 - Fee exemption is automatic.
- USCIS has updated Form I-131.
 - Use the new Form I-131 with edition date 06/06/23.
 - The previous Form I-131 with edition date 10/31/22
 can only be used until August 8, 2023.
 - We will reject all other forms with previous edition dates.





Paper Filing Process Based on Edition Dates



Edition Date 06/06/23	Edition Date 10/31/22 (Only accepted until Aug. 8, 2023)
Handwrite "REPAROLE" at the top of your paper Form I-131.	Handwrite "REPAROLE" at the top of your paper Form I-131.
Select '1.e.' in Part 2 to request reparole.	Select '1.e.' in Part 2 to request re-parole.
Select 'Yes' in Part 8 to request employment authorization.	To request employment authorization, write "OAW EAD" at the top of the form.
Do not submit Form I-765.	Do not submit Form I-765.



Form I-131 Edition Date 06/06/23



Part 2. Application Type				
1.a.		I am a permanent resident or conditional resident of the United States, and I am applying for a reentry permit.		
1.b.		I now hold U.S. refugee or asylee status, and I am applying for a Refugee Travel Document.		
1.c.		I am a permanent resident as a direct result of refugee or asylee status, and I am applying for a Refugee Travel Document.		
1.d.		I am applying for an Advance Parole Document to allow me to return to the United States after temporary foreign travel.		
1.e.	\boxtimes	I am outside the United States, and I am applying for an Advance Parole Document.		

	8. Employment Authorization Document for New Period of Parole Under Operation Allies	
1.	am requesting an Employment Authorization D cument EAD) upon approval of my new Operation A cs Welcome (OAW) period of parole. Yes No	



Paper Filing Process Based on Edition Dates



Edition Date 06/06/23	Edition Date 10/31/22 (Only accepted until Aug. 8, 2023)
Handwrite "REPAROLE" at the top of your paper Form I-131.	Handwrite "REPAROLE" at the top of your paper Form I-131.
Select '1.e.' in Part 2 to request reparole.	Select '1.e.' in Part 2 to request re-parole.
Selection 'Yes' in Part 8 to request employment authorization.	To request employment authorization, write "OAW EAD" at the top of the form.
Do not submit Form I-765.	Do not submit Form I-765.



Didn't Request Employment Authorization?





Question:

I did not request employment authorization when I filed my paper Form I-131 requesting re-parole. What should I do?



Answer:

You will need to wait until we adjudicate your Form I-131. If it is approved, file Form I-765 with a copy of your Form I-131 approval notice.

Tip: It is easier to request employment authorization when you apply for re-parole using Form I-131 under this new application process.



Instructions for Mailing Paper-Filed Cases



U.S. Postal Service

USCIS

Attn: I-131 OAW HP

P.O. Box 20800

Phoenix, AZ 85036-0800



FedEx, UPS, or DHL deliveries

USCIS

Attn: I-131 OAW HP

(Box 20800)

2108 E. Elliot Road

Tempe, AZ 85284-1806



Remember! Paper filed cases can still be added to a USCIS online account.



Required Identity Document



Submit a government-issued identity document.

Examples include:

- Both sides of your current Employment Authorization Document or driver's license.
- Passport with English translation.
 - For passports, include copies of the biographical page and ALL visas you have from any country.
- Both sides of your Tazkira with English translation.



USCIS is licensed to use this image.



Did You File for Re-Parole Before the New Process?



- Alert USCIS if you already filed for re-parole **before June 8, 2023**, when the new streamlined, fee-exempted application process opened.
- Send us an email at HumanitarianParole@uscis.dhs.gov. Include in the subject line:
 - o "Afghan Re-Parole" and your IOE receipt number.
 - You can find your receipt number on your receipt notice.



Options if You Filed Form I-131 Before June 8, 2023



Option # 1 Submit a new re-parole request using the streamlined process, to take advantage of the fee exemption and concurrent EAD request.

To withdraw your pending Form I-131 submitted before June 6, 2023...

Email us at

Humanitarianparole@
uscis.dhs.gov. Indicate that you are filing for re-parole under the new streamlined application process and wish to withdraw your previously filed I-131.

Option # 2 If you decide not to submit a new request for re-parole under the streamlined process, we will consider your already filed re-parole request. Only once we approve your reparole request, may you file a separate request for a new Employment Authorization Document by filing Form I-765.

Consider submitting a new feeexempt re-parole and EAD request under the new streamlined process.



Afghan Support Centers





Visit <u>centersforafghansupport.org</u> and <u>uscis.gov/outreach</u> for more information.

Phoenix, AZ	May 17 – 20
Tucson, AZ	June 1 – 3
Sacramento, CA	June 21 – 24
Pittsburgh, PA	July 19 – 22
Seattle, WA	Aug. 16 – 19
Oklahoma City, OK	Sept. 13 - 16
Tulsa, OK	Sept. 20 - 23

NEW

Office of Refugee Resettlement





Andrea Crane, Refugee Program
Eligibility Specialist, Refugee Policy Unit
Division of Policy and Procedures
Office of Refugee Resettlement (ORR)



Benefits and Services

Certain Afghans may be eligible for federal public benefits:



- ✓ Temporary cash assistance
- ✓ Medical assistance
- ✓ Case management
- ✓ Employment services
- ✓ Legal services

Other federal means-tested public benefits

✓ Temporary Assistance for Needy Families, Supplemental Security Income, Supplemental Nutrition Assistance Program, etc.





Courtesy of the Department of Defense: Afghan children learning the names of the 50 states in the U.S. at Joint Base McGuire-Dix-Lakehurst, New Jersey, Photo ID 7030815.



Who is Eligible for ORR-Funded Benefits?



Certain Afghan nationals may be eligible for ORR-funded services:

- Afghans with parole (including those granted re-parole)
- Afghan asylees (must be granted asylum, not just applied)
- Afghan refugees
- Special Immigrants

Important note: Afghans with only Temporary Protected Status and whose parole period has ended will <u>not</u> be eligible for ORR benefits and services.



Immigration Legal Services for Afghan Arrivals

Funded by the Office of Refugee Resettlement

The Immigration Legal Services For Afghan Arrivals (ILSAA) project provides free legal support to eligible Afghan families.

- Covers legal services including, but not limited to:
 - Asylum
 - Special Immigrant Visa
 - Adjustment of status to lawful permanent resident
 - Family reunification
 - Family-based petitions
 - Employment authorization
- Visit https://ilsaa.acf.hhs.gov for more information.





Flyers in Dari and Pashto available!

- acf.hhs.gov/sites/default/files/documents/orr/ilsaahandout-english.pdf
- acf.hhs.gov/sites/default/files/documents/orr/ilsaahandout-dari.pdf
- acf.hhs.gov/sites/default/files/documents/orr/ilsaahandout-pashto.pdf



Important ORR Resources



Questions about eligibility for ORR services:

RefugeeEligibility@acf.hhs.gov

Contact a resettlement agency in your state:

acf.hhs.gov/orr/map/find-resources-and-contacts-your-state



Afghan Assistance Resources:

acf.hhs.gov/orr/programs/refugees/afghan-assistance-resources

Questions and Answers



- Emilie Hyams, Deputy Chief of Staff, USCIS
- Mark Ludeking, Senior Advisor, Office of Policy & Strategy, USCIS
- Andrea Crane, Refugee Program Eligibility Specialist, Refugee Policy Unit,
 Division of Policy and Procedures, Office of Refugee Resettlement
- Quinn Andrus, Management and Program Analyst, Digital Services Division, External Affairs Directorate, USCIS



Helpful Information and Resources for Afghan Nationals



- Visit <u>uscis.gov/allieswelcome</u> and <u>uscis.gov/i-131</u>
- Watch how to file for re-parole online at <u>youtube.com/watch?v=M3BU-89MGIc</u>
- File online at <u>uscis.gov/file-online</u> (filing tips are available)
- Access your USCIS online account at <u>my.uscis.gov</u>
 - o <u>uscis.gov/about-us/contact-us/how-do-i-get-a-new-online-access-code</u>
- Keep your address curent with USCIS
 - If you submitted a form online, or you submitted a paper form and the receipt number begins with IOE, and you linked your paper form to your online account, you can update your address quickly in your USCIS online account at <u>my.uscis.gov</u>.
 - You can also use our change of address tool at <u>uscis.gov/addresschange</u> and <u>uscis.gov/ar-11</u>

How to Create a USCIS Online Account Videos

• Dari - <u>youtube.com/watch?v=1m1nQPFwiX0</u>

Pashto - <u>youtube.com/watch?v=ndx9SL4LZlA</u>



Closing Remarks



Nathan Stiefel, Acting CIS Ombudsman



Contact Us

Website: www.dhs.gov/cisombudsman

Phone: 1-855-882-8100 (toll free) or 1-202-357-8100

Email: <u>cisombudsman@hq.dhs.gov</u> or <u>cisombudsman.publicaffairs@hq.dhs.gov</u>

Social Media: www.facebook.com/cisombudsman

https://twitter.com/cisombudsman

www.linkedin.com/company/cisombudsman

Thank you for joining our engagement

