

Disaster Relief Fund: Monthly Report

as of October 31, 2018

November 5, 2018
Fiscal Year 2019 Report to Congress



Federal Emergency Management Agency

Foreword from the Administrator

November 5, 2018

I am pleased to present the following, "Disaster Relief Fund: Monthly Report," which has been prepared by the Federal Emergency Management Agency.

This document has been compiled pursuant to language set forth in the Division C of the Continuing Appropriations Act, 2019 (P.L. 115-245), the Further Additional Supplemental Appropriations for Disaster Relief Requirements Act, 2018 (P.L. 115-123), and the Additional Supplemental Appropriations for Disaster Relief Requirements Act, 2017 (P.L. 115-72).



Pursuant to congressional requirements, this report is being provided to the following Members of Congress:

> The Honorable Kevin Yoder Chairman, House Appropriations Subcommittee on Homeland Security

The Honorable Lucille Roybal-Allard Ranking Member, House Appropriations Subcommittee on Homeland Security

The Honorable Shelley Moore Capito Chairman, Senate Appropriations Subcommittee on Homeland Security

The Honorable Jon Tester

Ranking Member, Senate Appropriations Subcommittee on Homeland Security

Inquiries relating to this report may be directed to me at (202) 646-3900.

Sincerely,

Brock Long Administrator

Federal Emergency Management Agency



Disaster Relief Fund: Monthly Report as of October 31, 2018

Table of Contents

I.	Legislative Language	1
II.	Background	3
Appen	dix A: Appropriations Summary	4
Appen	dix B: DRFFunding Activity	5
Appen	dix C: Sandy, Harvey, Irma, and Maria Obligations by Spending Category	11
Appen	dix D: Allocations, Obligations, & Expenditures	12
Appen	dix E: Fund Exhaustion Date	19
Appen	dix F: DRF Cost Estimation Bridge Table	20

I. Legislative Language

This document has been compiled pursuant to language set forth in Division C of P.L. 115-245, Continuing Appropriations Act, 2019, the Further Additional Supplemental Appropriations for Disaster Relief Requirements Act, 2018 (P.L. 115-123), and the Additional Supplemental Appropriations for Disaster Relief Requirements Act, 2017 (P.L. 115-72).

P.L. 115-245 states:

The following sums are hereby appropriated, out of any money in the Treasury not otherwise appropriated, and out of applicable corporate or other revenues, receipts, and funds, for the several departments, agencies, corporations, and other organizational units of Government for fiscal year 2019, and for other purposes, namely:

SEC. 101. Such amounts as may be necessary, at a rate for operations as provided in the applicable appropriations Acts for fiscal year 2018 and under the authority and conditions provided in such Acts, for continuing projects or activities (including the costs of direct loans and loan guarantees) that are not otherwise specifically provided for in this Act, that were conducted in fiscal year 2018, and for which appropriations, funds, or other authority were made available in the following appropriations Acts...(5) The Department of Homeland Security Appropriations Act, 2018 (division F of Public Law 115–141)...

P.L. 115-141 (referenced above) states:

The reporting requirements in paragraphs (1) and (2) under the heading "Federal Emergency Management Agency – Disaster Relief Fund" in the Department of Homeland Security Appropriations Act, 2015 (Public Law 114-4) shall be applied in fiscal year 2018 with respect to budget year 2019 and current fiscal year 2018, respectively – (1) in paragraph (1) by substituting "fiscal year 2019" for "fiscal year 2016"; and (2) in paragraph (2) by inserting "business" after "fifth".

P.L. 114-4 (referenced above) states:

Provided, That the Administrator of the Federal Emergency Management Agency shall submit to the Committees on Appropriations of the Senate and the House of Representatives the following reports, including a specific description of the methodology and the source data used in developing such reports.

- (2) an estimate or actual amounts, if available, of the following for the current fiscal year shall be submitted not later than the fifth [business] day of each month, and shall be published by the Administrator on the Agency's Web site not later than the fifth business day of each month:
 - (A) a summary of the amount of appropriations made available by source, the transfers executed, the previously allocated funds recovered, and the commitments, allocations, and obligations made;
 - (B) a table of disaster relief activity delineated by month, including

- (i) the beginning and ending balances;
- (ii) the total obligations to include amounts obligated for fire assistance, emergencies, surge, and disaster support activities:
- (iii) the obligations for catastrophic events delineated by event and by state; and
- (iv) the amount of previously obligated funds that are recovered;
- (C) a summary of allocations, obligations, and expenditures for catastrophic events delineated by event;
- (D) in addition, for a disaster declaration related to Hurricane Sandy, the cost of the following categories of spending: public assistance, individual assistance, mitigations, administrative, operations, and any other relevant category (including emergency measures and disaster resources); and
- (E) the date on which funds appropriated will be exhausted.

P.L. 115-123 states:

Provided further, That for a disaster declaration related to Hurricanes Harvey, Irma, or Maria, the Administrator shall submit to the Committees on Appropriations of the House of Representatives and the Senate, not later than 5 days after the first day of each month beginning after the date of enactment of this subdivision, and shall publish on the Agency's website, not later than 10 days after the first day of each such month, an estimate or actual amount, if available, for the current fiscal year of the cost of the following categories of spending: public assistance, individual assistance, operations, mitigation, administrative, and any other relevant category (including emergency measures and disaster resources): Provided further, That not later than 10 days after the first day of each month, the Administrator shall publish on the Agency's website the report (referred to as the Disaster Relief Monthly Report) as required by Public Law 114–4...

P.L. 115-72 states:

Provided further, That for a disaster declaration related to Hurricane Harvey, Hurricane Irma, or Hurricane Maria, the Administrator shall submit to the Committees on Appropriations of the House of Representatives and the Senate, not later than 5 days after the first day of each month beginning after the date of enactment of this Act, and shall publish on the Agency's website, not later than 10 days after the first day of each such month, an estimate or actual amount, if available, for the current fiscal year of the cost of the following categories of spending: public assistance, individual assistance, operations, mitigation, administrative, and any other relevant category (including emergency measures and disaster resources): Provided further, That not later than 10 days after the first day of each month, the Administrator shall publish on the Agency's website the report (referred to as the Disaster Relief Monthly Report) as required by Public Law 114–4.

This report covers activities as of October 31, 2018.

II. Background

P.L. 115-72 requires that the Federal Emergency Management Agency (FEMA) Administrator submit to the Appropriations Committees a report for Hurricanes Harvey, Irma, and Maria, not later than 5 days after the first day of the month beginning in the month after enactment, and to publish on the Web site the estimate or, if available, actual amount, of categories of spending for public assistance, individual assistance, operations, mitigation, administrative, and any other relevant category (including emergency measures and disaster resources) not later than 10 days after the first day of each such month.

P.L. 115-141 requires that the FEMA Administrator provide a report by the fifth business day of each month on the Disaster Relief Fund (DRF) that includes a funding summary, a table delineating the DRF funding activities each month by state and event, a summary of the funding for the catastrophic events, and the funds exhaust date, or end-of-fiscal-year balance.

Consequently, the following report elements are included:

- 1. Appendix A is an appropriations summary that includes a synopsis of the amount of appropriations made available by source, the transfers executed, the previously allocated funds recovered, and the commitments, allocations, and obligations.
- 2. Appendix B presents details on the DRF funding activities delineated by month.
- 3. Appendix C presents Hurricanes Sandy, Harvey, Irma, and Maria obligations and estimates by spending categories.
- 4. Appendix D presents funding summaries for the current active catastrophic events including the allocations, obligations, and expenditures.
- 5. Appendix E presents the fund exhaustion date, or end-of-fiscal-year balance.
- 6. Appendix F presents a bridge table that provides explanation for the monthly and baseline change for all activities to include details for catastrophic events.

Disaster Relief Fund Congressional Monthly Report As of October 31, 2018

(Dollars in Millions)

		Base	Major clarations	Total
Carryover From FY 2018 (1)	\$	797	\$ 27,503	\$ 28,300
FY 2019 Appropriation/CR (2)		535	7,366	7,901
FY 2019 Recoveries		32	 177	209
Total Budget Authority	_	1,364	35,046	36,410
Actual Transfers to DADLP (3)		-	-	-
Anticipated Transfers to DADLP (3)			(4,230)	(4,230)
Revised Budget Authority		1,364	 30,816	32,180
Obligations ⁽⁴⁾		(88)	(1,778)	(1,866)
Balance		1,276	29,038	30,314
Projections for the Remainder of FY 2019				
Projected FY 2019 Additional Obligations				
Based on Existing Spend Plans				
Non-Catastrophic Disasters		-	(1,475)	(1,475)
Catastrophic Disasters		-	(13,016)	(13,016)
DRS and Other		(278)		(278)
Subtotal Existing Spend Plans		(278)	(14,491)	(14,769)
Based on 10-year Average				
Non-Catastrophic Disasters		-	(538)	(538)
EM, FMAG, and SU		(178)		(178)
Subtotal 10-year Average		(178)	(538)	(716)
Total Projected FY 2019 Additional Obligations		(456)	(15,029)	(15,485)
Projected Additional Recoveries		268	323	591
Balance	\$	1,088	\$ 14,332	\$ 15,420

Notes:

- (1) Amounts subject to change pending FY 2018 final closeout of accounting system in November 2018.
- (2) Pursuant to Sec. 124 of Division C of P.L. 115-245, Continuing Appropriations Act, 2019, OMB has made available the full \$7.3 billion as needed.
- (3) Pursuant to P.L. 115-72, Additional Supplemental Appropriations for Disaster Relief Requirements Act, 2017 and P.L. 115-123, Further Additional Supplemental Appropriations for Disaster Relief Requirements Act,
- (4) As of October 31, 2018, unobligated commitments totaled \$123 million and uncommitted/unobligated allocations totaled \$252 million.

Source of financial information is the Integrated Financial Management Information System (IFMIS).

Disaster Relief Fund Monthly Obligations FY 2019 DRF Monthly Spend Plan (FY 2019) (\$ in millions) As of October 31, 2018

Beginning of Month DRF Balance FY 2019 Appropriation/CR ⁽¹⁾ Anticipated Transfers to DADLP ⁽²⁾	Oct-18 \$ 28,300 7,901 (4,230)	Nov-18 \$ 30,314	Dec-18 \$ 29,169	<u>Jan-19</u> \$ 27,461	Feb-19 \$ 25,905	<u>Mar-19</u> \$ 24,364	<u>Apr-19</u> \$ 22,792	May-19 \$ 21,292	<u>Jun-19</u> \$ 20,065	\$\frac{\text{Jul-19}}{18,923}	<u>Aug-19</u> \$ 17,698	<u>Sep-19</u> \$ 16,564	**Total** \$ 15,420
Total Available Beginning of Month Major Declarations Base	31,971 30,639 1,332	30,314 29,038 1,276	29,169 27,943 1,226	27,461 26,263 1,198	25,905 24,740 1,165	24,364 23,216 1,148	22,792 21,668 1,124	21,292 20,163 1,129	20,065 18,944 1,121	18,923 17,806 1,117	17,698 16,584 1,114	16,564 15,468 1,096	19,091 14,332 1,088
DRF Base Activities	-,,,,,	-,-,-	-,	-,	-,	-,	-,	-,	-,		-,	-,	-,,,,,
Emergencies Monthly Actual/Estimated Obligations	(41)	(14)	(1)	_	(2)	(2)		(2)	(1)	(6)	(10)	(8)	(87)
,	(41)	(14)	(1)		(2)	(2)		(2)	(1)	(0)	(10)	(6)	(67)
Fire Management Monthly Actual/Estimated Obligations	(16)	(14)	(11)	(9)	(23)	(16)	(1)	(3)	(1)	(7)	(1)	(6)	(108)
,	(10)	(14)	(11)	(9)	(23)	(10)	(1)	(3)	(1)	(7)	(1)	(0)	(100)
Surge Monthly Actual/Estimated Obligations	(10)	(10)	-				_	_			(10)	(20)	(50)
Monthly Actual/Estimated Obligations	(10)	(10)	-	-	-	-	-	-	-	-	(10)	(20)	(50)
Disaster Support & Other Activities	(17)	(21)	(20)	(46)	(12)	(25)	(10)	(15)	(24)	(0)	(12)	(0)	(25.0)
DRS Monthly Actual/Estimated Obligations Other Monthly Actual/Estimated Obligations	(17) (4)		(39)	(46) (2)	(13)		(16) (2)	(15) (12)	(24)	(8) (7)		(9) 10	(256) (43)
Monthly Actual/Estimated Obligations	(21)		(40)	(48)	(16)	(30)	(18)	(27)	(27)	(15)	(22)	1	(299)
Actual/Estimated Base Obligations	(88)	(74)	(52)	(57)	(41)	(48)	(19)	(32)	(29)	(28)	(43)	(33)	(544)
					. ,	. ,					. ,	. ,	. ,
DRF DR Activities													
Average Monthly Major DR Activity (Non-Cat.)													
riverage Monthly Major Divited Vity (Non Cata)													
Monthly Actual/Estimated Obligations	(213)	(110)	(194)	(251)	(139)	(442)	(185)	(229)	(87)	(124)	(154)	(98)	(2,226)
Monthly Actual/Estimated Obligations	(213)	(110)	(194)	(251)	(139)	(442)	(185)	(229)	(87)	(124)	(154)	(98)	(2,226)
Monthly Actual/Estimated Obligations Gustav Initial FY 2019 Spend Plan Estimates	(213)	(3)	-	(1)	(3)	(2)	(3)	(4)	(4)	(4)	(1)	(2)	(27)
Monthly Actual/Estimated Obligations Gustav	, ,			(1)	•	(2)	(3)			<u> </u>	(1)	(2)	
Monthly Actual/Estimated Obligations Gustav Initial FY 2019 Spend Plan Estimates	, ,	(3)	-	(1)	(3)	(2)	(3)	(4)	(4)	(4)	(1)	(2)	(27)
Monthly Actual/Estimated Obligations Gustav Initial FY 2019 Spend Plan Estimates Monthly Actual/Estimated Obligations Ike Initial FY 2019 Spend Plan Estimates	(2)	(3) (1)	(1)	(1) (1)	(3) (4)	(2) (2)	(3) (4)	(4)	(4) (5)	(4)	(1)	(2) (1)	(27) (27) (12)
Monthly Actual/Estimated Obligations Gustav Initial FY 2019 Spend Plan Estimates Monthly Actual/Estimated Obligations Ike	- -	(3) (1)	(1)	(1)	(3)	(2) (2)	(3) (4)	(4)	(4) (5)	(4)	(1)	(2)	(27) (27)
Monthly Actual/Estimated Obligations Gustav Initial FY 2019 Spend Plan Estimates Monthly Actual/Estimated Obligations Ike Initial FY 2019 Spend Plan Estimates Monthly Actual/Estimated Obligations Katrina Rita Wilma	(2)	(3) (1)	(1)	(1) (1) (3) (3)	(3) (4)	(2) (2)	(3) (4) (2) (2)	(4) (4)	(4) (5) (2) (2)	(4) (3)	(1) (1)	(2) (1)	(27) (27) (12) (12)
Monthly Actual/Estimated Obligations Gustav Initial FY 2019 Spend Plan Estimates Monthly Actual/Estimated Obligations Ike Initial FY 2019 Spend Plan Estimates Monthly Actual/Estimated Obligations Katrina Rita Wilma Initial FY 2019 Spend Plan Estimates	(2) (2) (19)	(3) (1) (2)	(1)	(1) (1) (3) (3) (6)	(3) (4)	(2) (2) (1)	(3) (4) (2) (2) (24)	(4) (4)	(4) (5) (2) (2)	(4) (3)	(1) (1) - - (30)	(2) (1) - (1)	(27) (27) (12) (12) (191)
Monthly Actual/Estimated Obligations Gustav Initial FY 2019 Spend Plan Estimates Monthly Actual/Estimated Obligations Ike Initial FY 2019 Spend Plan Estimates Monthly Actual/Estimated Obligations Katrina Rita Wilma Initial FY 2019 Spend Plan Estimates Monthly Actual/Estimated Obligations	(2)	(3) (1) (2)	(1)	(1) (1) (3) (3) (6)	(3) (4)	(2) (2) (1)	(3) (4) (2) (2)	(4) (4)	(4) (5) (2) (2)	(4) (3)	(1) (1) - - (30)	(2) (1)	(27) (27) (12) (12)
Monthly Actual/Estimated Obligations Gustav Initial FY 2019 Spend Plan Estimates Monthly Actual/Estimated Obligations Ike Initial FY 2019 Spend Plan Estimates Monthly Actual/Estimated Obligations Katrina Rita Wilma Initial FY 2019 Spend Plan Estimates Monthly Actual/Estimated Obligations Midwest Floods	(2) (2) (19)	(3) (1) (2)	(1)	(1) (1) (3) (3) (6)	(3) (4)	(2) (2) (1)	(3) (4) (2) (2) (24)	(4) (4)	(4) (5) (2) (2)	(4) (3)	(1) (1) - - (30)	(2) (1) - (1)	(27) (27) (12) (12) (191) (191)
Monthly Actual/Estimated Obligations Gustav Initial FY 2019 Spend Plan Estimates Monthly Actual/Estimated Obligations Ike Initial FY 2019 Spend Plan Estimates Monthly Actual/Estimated Obligations Katrina Rita Wilma Initial FY 2019 Spend Plan Estimates Monthly Actual/Estimated Obligations	(2) (2) (19)	(3) (1) (2)	(1)	(1) (1) (3) (3) (6)	(3) (4)	(2) (2) (1)	(3) (4) (2) (2) (24)	(4) (4)	(4) (5) (2) (2)	(4) (3)	(1) (1) - - (30)	(2) (1) - (1)	(27) (27) (12) (12) (191)
Monthly Actual/Estimated Obligations Gustav Initial FY 2019 Spend Plan Estimates Monthly Actual/Estimated Obligations Ike Initial FY 2019 Spend Plan Estimates Monthly Actual/Estimated Obligations Katrina Rita Wilma Initial FY 2019 Spend Plan Estimates Monthly Actual/Estimated Obligations Midwest Floods Initial FY 2019 Spend Plan Estimates Monthly Actual/Estimated Obligations	(2) (2) (19)	(3) (1) (2)	(1)	(1) (1) (3) (3) (6)	(3) (4)	(2) (2) (1)	(3) (4) (2) (2) (24)	(4) (4)	(4) (5) (2) (2)	(4) (3)	(1) (1) - - (30)	(2) (1) - (1)	(27) (27) (12) (12) (191) (191)
Monthly Actual/Estimated Obligations Gustav Initial FY 2019 Spend Plan Estimates Monthly Actual/Estimated Obligations Ike Initial FY 2019 Spend Plan Estimates Monthly Actual/Estimated Obligations Katrina Rita Wilma Initial FY 2019 Spend Plan Estimates Monthly Actual/Estimated Obligations Midwest Floods Initial FY 2019 Spend Plan Estimates	(2) (2) (19)	(3) (1) (2)	(1)	(1) (1) (3) (3) (6) (6)	(3) (4) - (1) (6) (6)	(2) (2) (1) (9) (9)	(3) (4) (2) (2) (24)	(4) (4)	(4) (5) (2) (2)	(4) (3)	(1) (1) - - (30)	(2) (1) - (1)	(27) (27) (12) (12) (191) (191)
Monthly Actual/Estimated Obligations Gustav Initial FY 2019 Spend Plan Estimates Monthly Actual/Estimated Obligations Ike Initial FY 2019 Spend Plan Estimates Monthly Actual/Estimated Obligations Katrina Rita Wilma Initial FY 2019 Spend Plan Estimates Monthly Actual/Estimated Obligations Midwest Floods Initial FY 2019 Spend Plan Estimates Monthly Actual/Estimated Obligations TN Floods	(2) (2) (19)	(3) (1) (2)	(1) (1) (6) (24)	(1) (1) (3) (3) (6) (6)	(3) (4) - (1) (6) (6)	(2) (2) (1) (9) (9)	(3) (4) (2) (2) (24)	(4) (4)	(4) (5) (2) (2)	(4) (3)	(1) (1) - - (30)	(2) (1) - (1) (33) (30)	(27) (27) (12) (12) (191) (191)
Monthly Actual/Estimated Obligations Gustav Initial FY 2019 Spend Plan Estimates Monthly Actual/Estimated Obligations Ike Initial FY 2019 Spend Plan Estimates Monthly Actual/Estimated Obligations Katrina Rita Wilma Initial FY 2019 Spend Plan Estimates Monthly Actual/Estimated Obligations Midwest Floods Initial FY 2019 Spend Plan Estimates Monthly Actual/Estimated Obligations TN Floods Initial FY 2019 Spend Plan Estimates Initial FY 2019 Spend Plan Estimates	(2) (2) (19)	(3) (1) (2)	(1) (1) (6) (24)	(1) (1) (3) (3) (6) (6)	(3) (4) - (1) (6) (6)	(2) (2) (1) (9) (9)	(3) (4) (2) (2) (24)	(4) (4)	(4) (5) (2) (2)	(4) (3)	(1) (1) - - (30)	(2) (1) - (1) (33) (30)	(27) (27) (12) (12) (191) (191)
Monthly Actual/Estimated Obligations Gustav Initial FY 2019 Spend Plan Estimates Monthly Actual/Estimated Obligations Ike Initial FY 2019 Spend Plan Estimates Monthly Actual/Estimated Obligations Katrina Rita Wilma Initial FY 2019 Spend Plan Estimates Monthly Actual/Estimated Obligations Midwest Floods Initial FY 2019 Spend Plan Estimates Monthly Actual/Estimated Obligations TN Floods Initial FY 2019 Spend Plan Estimates Monthly Actual/Estimated Obligations	(2) (2) (19)	(3) (1) (2)	(1) (1) (6) (24)	(1) (1) (3) (3) (6) (6)	(3) (4) - (1) (6) (6)	(2) (2) (1) (9) (9)	(3) (4) (2) (2) (24)	(4) (4)	(4) (5) (2) (2)	(4) (3)	(1) (1) - - (30)	(2) (1) - (1) (33) (30)	(27) (27) (12) (12) (191) (191)

Disaster Relief Fund Monthly Obligations FY 2019 DRF Monthly Spend Plan (FY 2019) (S in millions) As of October 31, 2018

	Oct-18	<u>Nov-18</u>	<u>Dec-18</u>	<u>Jan-19</u>	Feb-19	Mar-19	<u>Apr-19</u>	May-19	<u>Jun-19</u>	<u>Jul-19</u>	<u>Aug-19</u>	Sep-19	<u>Total</u>
2011 Spring Floods													
Initial FY 2019 Spend Plan Estimates	-	-	-	-	-	(4)	-	-	-	-	-	(2)	(6)
Monthly Actual/Estimated Obligations	-	-	-	-	-	(4)	-	-	-	-	-	(1)	(5)
Irene													
Initial FY 2019 Spend Plan Estimates	-	(2)	(2)	(6)	(2)	(1)	(4)	(5)	(3)	(1)	-	(2)	(28)
Monthly Actual/Estimated Obligations	(2)	-	(3)	(6)	(1)	(1)	(4)	(5)	(3)	(1)	-	(2)	(28)
Lee													
Initial FY 2019 Spend Plan Estimates	_	_	(2)	(1)	_	(1)	_	(3)	_	_	_	(2)	(9)
Monthly Actual/Estimated Obligations	(1)	-	(2)	(1)	-	(1)	-	(3)	-	-	-	(1)	(9)
·													
Isaac Initial FY 2019 Spend Plan Estimates				(1)	(1)	(1)	(2)				(2)	(1)	(0)
Monthly Actual/Estimated Obligations				(1) (1)	(1) (1)	(1) (1)	(2)			-	(3)	(1) (1)	(9) (9)
Monany Actual Estimated Congations				(1)	(1)	(1)	(2)				(3)	(1)	(2)
Sandy													
Initial FY 2019 Spend Plan Estimates	(27)	(26)	(61)	(86)	(84)	(58)	(14)	(125)	(99)	(24)	(37)	(257)	(898)
Monthly Actual/Estimated Obligations	(49)	(24)	(72)	(81)	(94)	(45)	(12)	(95)	(129)	(24)	(35)	(238)	(898)
2013 Colorado Flood													
Initial FY 2019 Spend Plan Estimates	-	(4)	(1)	(3)	(7)	(10)	-	-	(2)	-	-	(6)	(33)
Monthly Actual/Estimated Obligations	-	(1)	(1)	(6)	(7)	(10)	-	-	(2)	-	-	(5)	(32)
LA Floods 4277													
Initial FY 2019 Spend Plan Estimates	(16)	(11)	(7)	(9)	(9)	(14)	(10)	(9)	(8)	(6)	(11)	(12)	(122)
Monthly Actual/Estimated Obligations	(19)	(17)	(11)	(1)	(9)	(13)	(13)	(7)	(5)	(4)	(11)	(12)	(122)
Matthew													
Initial FY 2019 Spend Plan Estimates	(4)	(3)	(20)	(30)	(44)	(7)	(9)	(17)	(4)	(4)	(3)	(14)	(159)
Monthly Actual/Estimated Obligations	(4)	(4)	(14)	(32)	(45)	(7)	(9)	(17)	(4)	(4)	(3)	(14)	(157)
Потого													
Harvey Initial FY 2019 Spend Plan Estimates	(78)	(221)	(119)	(105)	(68)	(112)	(63)	(202)	(201)	(151)	(80)	(132)	(1,532)
Monthly Actual/Estimated Obligations	(94)	(188)	(119)	(132)	(95)	(112)	(103)	(185)	(186)	(78)	(86)	(132)	(1,532)
,	(-)	()	(-)	(-)	()	(-)	()	()	()	()	()	(-)	() /
Irma	(100)	(61)	(0.6)	(61)	(70)	(70)	(5.6)	(70)	(02)	(0.5)	(0.5)	(60)	(011)
Initial FY 2019 Spend Plan Estimates Monthly Actual/Estimated Obligations	(100)	(61) (47)	(86) (71)	(61) (82)	(79) (74)	(78) (74)	(56) (74)	(70) (85)	(82) (89)	(85) (92)	(85) (94)	(68) (94)	(911) (906)
Worlding Actual/Estimated Congations	(30)	(47)	(71)	(62)	(/4)	(/4)	(/+)	(03)	(09)	(92)	(24)	(94)	(900)
Maria													
Initial FY 2019 Spend Plan Estimates	(875)	(1,028)	(1,076)	(523)	(426)	(653)	(962)	(597)	(602)	(913)	(707)	(972)	(9,334)
Monthly Actual/Estimated Obligations	(523)	(632)	(1,135)	(911)	(1,039)	(772)	(1,020)	(594)	(614)	(862)	(709)	(531)	(9,342)
CA Wildfires 2017													
Initial FY 2019 Spend Plan Estimates	(9)	(1)	(3)	(2)	(16)	(50)	(51)	(3)	-	(26)	-	(1)	(162)
Monthly Actual/Estimated Obligations	(14)	(10)	(5)	(4)	(6)	(41)	(47)	-	(3)	(26)	-	(1)	(157)

APPENDIX B: DRF Funding Activity (Details)

Disaster Relief Fund Monthly Obligations FY 2019 DRF Monthly Spend Plan (FY 2019) (\$ in millions) As of October 31, 2018

	Oct-18	Nov-18	Dec-18	Jan-19	Feb-19	Mar-19	Apr-19	May-19	Jun-19	Jul-19	Aug-19	Sep-19	Total
Florence			·	·		· <u> </u>		-	· <u></u>	<u> </u>			
Initial FY 2019 Spend Plan Estimates	(170)	(66)	(47)	(31)	(29)	(24)	(35)	(20)	(22)	(19)	(20)	(9)	(492)
Monthly Actual/Estimated Obligations	(170)	(66)	(47)	(31)	(29)	(24)	(35)	(20)	(22)	(19)	(20)	(9)	(492)
Michael													
Initial FY 2019 Spend Plan Estimates (3)	-	-	-	-	-	-	-	-	-	-	-	-	_
Monthly Actual/Estimated Obligations	(655)	-	-	-	-	-	-	-	-	-	-	-	(655)
Actual/Estimated Major Declaration Obligations													
Total DR Actual/Estimated Obligations	(1,778)	(1,124)	(1,709)	(1,552)	(1,553)	(1,577)	(1,534)	(1,248)	(1,168)	(1,252)	(1,146)	(1,166)	(16,807)
FY 2019 Actual/Estimated Recoveries													
Monthly Recovery Estimates	209	53	53	53	53	53	53	53	55	55	55	55	800
Major Declaration Actuals/Estimates	177	29	29	29	29	29	29	29	30	30	30	30	500
Base Actuals/Estimates	32	24	24	24	24	24	24	24	25	25	25	25	300
DRF Available at End of Month (Including Recoveries)	\$ 30,314	\$ 29,169	\$ 27,461	\$ 25,905	\$ 24,364	\$ 22,792	\$ 21,292	\$ 20,065	\$ 18,923	\$ 17,698	\$ 16,564	\$ 15,420	

NOTES:

⁽¹⁾ Pursuant to Sec. 124 of Division C of P.L. 115-245, Continuing Appropriations Act, 2019, OMB has made available the full \$7.3 billion as needed.

⁽²⁾ Pursuant to P.L. 115-72, Additional Supplemental Appropriations for Disaster Relief Requirements Act, 2017 and P.L. 115-123, Further Additional Supplemental Appropriations for Disaster Relief Requirements Act, 2018.

⁽³⁾ FY 2019 projections for Hurricane Michael will be provided in next month's report.

Disaster Relief Fund Monthly Detailed Obligations FY 2019

Probability		Cumulative Obligations Thru													
Name of the section o			October	November	December	January	February	March	Anril	May	June	July	Anonst	Sentember	FV 2019 Total
786-LA S (1,672) S - S (1) S (1) S (1) S (1) S (4) S (2) S (4) S (4) S (5) S (3) S (1) S (1) S (1) S (799-AL (10)	Event/DR														
789-AL (10	Gustav														
793-AR (6)			-	\$ (1) \$	(1) \$	(1)	\$ (4) \$	(2) \$	(4)	\$ (4) \$	\$ (5)	\$ (3)	\$ (1)	\$ (1)	\$ (27)
794-MS (40)			-	-	-	-	-	-	-	-	-	-	-	-	-
No.F. (6)			-	-	-	-	-	-	-	-	-	-	-	-	-
No.			-	-	-	-	-	-	-	-	-	-	-	-	•
ke	1800-FL		-	(I)	(I)	(I)	(4)	(2)	(4)	(4)	(5)	(3)	m .	m -	(27)
791-TX (4,409) (2) (1) (2) - 2 (1) 797-AL (37) (1) 797-AL (8) (3) (1) (1) 797-AL (8) (3) (1) (1) 797-AL (8)		(-,,)		(-)	(-)	(-)	(-)	(-)	(-)	(-)	(-)	(-)	(-)	(-)	(=-)
797-AL (8)	Ike	_													
797-AL (8)				-	-					-		-	-		(7) (5)
SOLAY (24)			-	-	-	(3)	(1)	-	-	-	-	-	-	(1)	(5)
894AR (3)			-	-	-		-	-	-	-	-	-	-	-	-
Solid Soli			-	-	-	-	-	-	-	-	-	-	-	-	
Catrina Rits Wilma (62-FL			-	•	-	-	-	-	-	-	-	-	-	-	
Carrina Rita Wilma 602-FL (234)	1805-OH		- (2)	-	-	(2)	- (1)	- (1)	(2)	-	(2)	-	-	- (1)	(12)
602-FL (234)		(4,670)	(2)	-	-	(3)	(1)	(1)	(2)	-	(2)	-	-	(1)	(12)
603-LA (32,600) (2) (24) (22) (5) (6) (9) (13) (4) (17) (14) (30) (30) (30) (16) (40-MS (10,102) (1) (11)	Katrina Rita Wilma														
604-MS (10,102)	1602-FL														-
605-LL (1,041)			(2)	(24)			(6)	(9)	(13)	(4)	(17)	(14)	(30)	(30)	(176)
606-TX (1,877)			-	-	(1)	(1)	-	-	-	-	-	-	-	-	(2)
607-LA (1,913) - (1) (11) (11) (1609-FL (2,256) (17)			-	-	-	-	-	-	-	-	-	-	-	-	-
609-FL (2,566)			-				-	-		-	-	-	-	-	
(50,393) (2) (24) (24) (6) (6) (9) (24) (4) (17) (15) (30) (30) (1) (10) (1			-				-	-		-	-	(1)	-	-	(12) (1)
Midwest Floods	1009-1 L														(191)
760-MO (3)															
763-IA (1,872)															
765-NE			-	-	-	-	-	-	-	-	-	-	-	-	-
766-IN (213)			-	-	-	-	-	-	-	-	-	-	-	-	-
768-WI (156)			-	-	-	-	-	-	-	-	-	-	-	-	-
770-NE			-	-	-	-	-	-	-	-	-	-	-	-	-
771-IL (93)															
772-MN (9)			_		_	_	_		_	_		_	_	_	
773-MO (55)			_		_	_	_	_	_	_	_	_	_	_	_
774-SD (8)			_	_	_	_	_	_	_	_	_	_	_	_	-
775-OK (11)	1774-SD		_	_	_	_	_	_	_	_	_	_	_	_	_
776-KS (64)	1775-OK		_	_	_	_	_	_	_	-	_	_	_	_	-
777-MI (18)	1776-KS	` /	_	_	_	_	_	_	_	-	_	_	_	_	_
"N Floods 909-TN (551) (3) (1) (2)	1777-MI		-	-	-	-	-	-	-	-	-	-	-	-	-
909-TN (551) (3) (1) (2)			-	-	-	-	-	-	-	-	-	-	-	-	-
909-TN (551) (3) (1) (2)	TN EL. J.														
(551) (3) (1) (2)		(551)				(3)	(1)	(2)							-(6)
(531) (3) (1) (2)	1 7U7-1 IN		-	-	-				-	-	-	-	-	-	(6)
		(551)	-	-	-	(3)	(1)	(2)	-	-	-	-	-	-	(6)

Disaster Relief Fund Monthly Detailed Obligations FY 2019

	Cumulative													
	Obligations Thru													TT - 2010 TT - 1
Event/DR	FY 2019 (1)	October Actual	November Estimated	December Estimated	January Estimated	February Estimated	March Estimated	April Estimated	May Estimated	June Estimated	July Estimated	August Estimated	September Estimated	FY 2019 Total
Event/DK		rectual	Listimateu	Estimated	Estimateu	Littillated	Estimateu	Estimateu	Estimated	Littinated	Estimateu	Littinateu	Listimateu	
2011 Spring Tornadoes														
1971-AL	(705)	-	-	-	-	-	-	-	-	-	-	-	-	-
1972-MS 1973-GA	(67) (44)	-	-	-	-	-	-	-	-	-	-	-	-	-
1974-TN	(92)				-	-	-	-	-	-	-	-	-	-
1975-AR	(104)	-	-	-	-	-	-	-	-	-	-	_	-	_
1976-KY	(60)	-	-	-	-	(2)	-	-	-	-	-	-	(1)	(3)
1980-MO	(512)	-	-	-	-	-	-	-	-	-	-	-	-	(3)
	(1,584)	-	-	-	-	(2)	-	-	-	-	-	-	(1)	(3)
2011 Spring Floods														
1981-ND	(640)	-	-	-	-	-	(4)	-	-	-	-	-	(1)	(5)
1982-MN	(27)	_	_	_	_	_	-	_	_	_	_	_	-	-
1983-MS	(36)	_	-	-	_	_	_	-	_	_	_	_	_	_
1984-SD	(83)	_	_	_	_	_	_	_	_	_	_	_	_	-
	(786)	-	-	-	-	-	(4)	-	-	-	-	-	(1)	(5)
	, ,													
Irene	(120)			(2)										(2)
4017-PR 4019-NC	(139) (194)	-	-	(2)	-	-	-	-	-	-	-	-	-	(2)
4020-NY	(902)			(1)	(6)	-	(1)		(5)	(3)				(16)
4021-NJ	(396)	_	_	-	-	(1)	-	(2)	-	-	(1)	_	(1)	(5)
4022-VT	(327)	-	-	-	-	`-´	-	(2)	-	-	-	-	(1)	(5)
4023-CT	(75)	-	-	-	-	-	-	-	-	-	-	-	-	-
4024-VA	(73)	-	-	-	-	-	-	-	-	-	-	-	-	
4025-PA	(99)	-	-	-	-	-	-	-	-	-	-	-	-	-
4026-NH 4027-RI	(27) (11)	-	-	-	-	-	-	-	-	-	-	-	-	- (2) -
4028-MA	(51)	(2)		-	-					-				(2)
4032-ME	(3)	(2)	_	_	_	_	_	_	_	_	_	_	_	-
4034-MD	(25)	-	-	-	-	-	-	-	-	-	-	-	-	-
4036-DC	(3)	-	-	-	-	-	-	-	-	-	-	-	-	-
4037-DE	(3)	-	-	-	-	-	-	-	-	-	-	-	-	(28)
	(2,328)	(2)	-	(3)	(6)	(1)	(1)	(4)	(5)	(3)	(1)	-	(2)	(28)
Lee														
4030-PA	(374)	_	-	-	-	_	-	_	_	_	_	_	_	-
4031-NY	(452)	(1)	_	(2)	(1)	_	(1)		(3)	_	_	_	(1)	(9)
4038-MD	(15)	(1)	_	(2)	(1)		(1)	_	(3)	_		_	-	-
4039-NJ	(6)	_	_	_	_			_	_	_		_	_	_
4041-LA	(7)	_												_
4045-VA	(7)													_
111	(861)	(1)	-	(2)	(1)	-	(1)	-	(3)	-	-	-	(1)	(9)
	(001)	(1)		(2)	(1)		(1)	_	(3)				(1)	()

Disaster Relief Fund Monthly Detailed Obligations FY 2019

	Cumulative Obligations Thru													
	FY 2019 (1)	October	November	December	January	February	March	April	May	June	July	August	September	FY 2019 Total
Event/DR	11 201)	Actual	Estimated	Estimated	Estimated	Estimated	Estimated	Estimated	Estimated	Estimated	Estimated	Estimated	Estimated	r i 2017 Iotai
Isaac														
4080-LA	(703)	-	-	-	-	-	-	(2)	-	-	-	(3)	-	(5)
4081-MS	(94)	-	-	-	-	(1)	-	-	-	-	-	-	(1)	(2)
4082-AL	(10)	-	-	-	-	-	-	-	-	-	-	-	-	-
4084-FL	(33) (840)	-	-	-	(1) (1)	(1)	(1) (1)	(2)	-	-	-	(3)	(1)	(2) (9)
6. 1							()							
Sandy 4085-NY	(17.279)	(46)	(21)	(60)	(69)	(02)	(42)	(6)	(01)	(97)	(12)	(22)	(226)	(795)
4085-N Y 4086-NJ	(17,278) (3,316)		(21)	(69)		(93)	(43)	(6)	(91)	(87)	(12)	(22)	(236)	(103)
4080-NJ 4087-CT	(126)	(3)	(3)	(3)	(12)	(1)	(2)	(6)	(4)	(42)	(12)	(13)	(2)	
4087-C1 4089-RI	(18)	-		-	-		_	_		-	_		-	-
4090-DE	(8)													-
4091-MD	(50)													_
4092-VA	(14)	_	_			_	_	_		_	_	_		_
4093-WV	(23)	_	_			_	_	_		_	_	_		_
4095-NH	(3)	_	_	_	_	_	_	_	_	_	_	_	-	_
4096-DC	(3)	_	_	-	_	_	_	_	-	_	_	_	-	_
4097- MA	(17)	_	_			-	_	-	-	-	_	_	-	
4098-OH	(26)	-	-	-	-	-	-	-	-	-	-	-	-	-
4099-PA	(17)	-	-	-	-	-	-	-	-	-	-	-	-	-
	(20,899)	(49)	(24)	(72)	(81)	(94)	(45)	(12)	(95)	(129)	(24)	(35)	(238)	(898)
2013 Colorado Flood	_													
4145-CO	(630)	-	(1)	(1)	(6)	(7)	(10)	-	-	(2)	-	-	(5)	(32)
	(630)	-	(1)	(1)	(6)	(7)	(10)	-	-	(2)	-	-	(5)	(32)
LA Floods 4277	(2.500)	(10)	(17)	(11)	(1)	(0)	(12)	(12)	(7)	(5)	(4)	(11)	(12)	(122)
4277-LA	(2,506) (2,506)	(19) (19)	(17) (17)	(11) (11)	(1) (1)	(9) (9)	(13) (13)	(13) (13)	(7) (7)	(5) (5)	(4) (4)	(11) (11)	(12) (12)	(122) (122)
Matthew 4283-FL	(420)				(21)	(20)	(4)	(2)	(17)	(1)	(4)	(2)	(4)	(05)
4283-FL 4284-GA	(136)	-	-	- (1)	(21)	(39)	(4)	(3)			(4)	(2)	(4)	(95)
4284-GA 4285-NC	(664)	(3)	(4)	(1) (3)	(11)	(4)	-	(6)	-	(2)	-	(1)	(1)	(13)
4286-SC	(376)	(1)	(4)	(10)	(11)	(2)	(2)	_		-		(1)	(1) (7)	(25) (20)
4291-VA	(37)	(1)		(10)	-	-	(1)	-		(1)	-	-	(2)	(4)
.221 111	(1,633)	(4)	(4)	(14)	(32)	(45)	(7)	(9)	(17)	(4)	(4)	(3)	(14)	(157)
	())	(-)	(-)	()	()	(-)	(.)	(-)	()	(-)	(-)	(-)	(-)	(-0.)

APPENDIX B: DRF Funding Activity (By Catastrophic Disaster)

Disaster Relief Fund Monthly Detailed Obligations FY 2019

(\$ in millions)

	Cumulative Obligations Thru FY 2019 (1)	October	November	December	January	February	March	April	May	June	July	August	September	FY 2019 Total
Event/DR	11 2019	Actual	Estimated	11 2019 10										
Harvey														
4332-TX	(5,855)	(93)	(188)	(129)	(132)	(95)	(128)	(103)	(185)	(186)	(78)	(86)	(125)	(1,528)
4345-LA	(10)	(1)	-	-	-	-	-	-	-	-	-	-	(1)	(2)
	(5,865)	(94)	(188)	(129)	(132)	(95)	(128)	(103)	(185)	(186)	(78)	(86)	(126)	(1,530)
Irma														
4335-VI	(349)	(1)	(1)	(5)	(16)	(9)	(7)	(3)	(6)	(4)	(6)	(18)	(15)	(91)
4336-PR	(100)	(4)	(2)	(1)	`-	`-	`-	`-	`-	`-	`-	`-	`-	(7)
4337-FL	(2,650)	(22)	(41)	(61)	(56)	(63)	(63)	(71)	(79)	(78)	(86)	(75)	(79)	(774)
4338-GA	(189)	(1)	-	-	(8)	-	-	-	-	(7)	-	(1)	-	(17)
4341-FL	(7)	-	-	-	-	-	(1)	-	-	-	-	-	-	(1)
4346-SC	(29)	(2)	(3)	(4)	(2)	(2)	(3)	-	-	-	-	-	-	(16)
	(3,324)	(30)	(47)	(71)	(82)	(74)	(74)	(74)	(85)	(89)	(92)	(94)	(94)	(906)
Maria														
4339-PR	(13,368)	(455)	(500)	(1,012)	(881)	(972)	(517)	(948)	(560)	(592)	(683)	(454)	(452)	(8,026)
4340-VI	(2,275)	(68)	(132)	(123)	(30)	(67)	(255)	(72)	(34)	(22)	(179)	(255)	(79)	(1,316)
	(15,643)	(523)	(632)	(1,135)	(911)	(1,039)	(772)	(1,020)	(594)	(614)	(862)	(709)	(531)	(9,342)
CA Wildfires 2017														
4344-CA	(1,464)	(14)	(10)	(5)	(4)	(6)	(41)	(47)	-	(3)	(26)	-	(1)	(157)
	(1,464)	(14)	(10)	(5)	(4)	(6)	(41)	(47)	-	(3)	(26)	-	(1)	(157)
Florence														
4393-NC	(486)	(133)	(59)	(44)	(30)	(23)	(22)	(34)	(18)	(20)	(17)	(16)	(5)	(421)
4394-SC	(182)	(37)	(7)	(3)	(1)	(6)	(2)	(1)	(2)	(2)	(2)	(4)	(4)	(71)
4401-VA	` -	`-	-	-	-	-	-	-	-	-	-	-	-	-
	(668)	(170)	(66)	(47)	(31)	(29)	(24)	(35)	(20)	(22)	(19)	(20)	(9)	(492)
Michael														
4399-FL	-	(556)	-	-	_	-	-		-	-	-	_	-	(556)
4400-GA		(99)	-	-	-	-	-	-	-	-	-	-	-	(99)
	-	(655)	-	-	-	-	-	-	-	-	-	-	-	(655)
		(111)												(000)

NOTES:

⁽¹⁾ Adjusted for recoveries that occur in FY 2019 against prior-year obligations.

Hurricanes Sandy, Harvey, Irma, and Maria FY 2019 Actuals/Estimates As of October 31, 2018

SANDY	Obliga	nulative tions Thru 2018 ⁽¹⁾	Ob	tions/Actual ligations lst Qtr	Projections 2nd Qtr	Projections 3rd Qtr	Projections 4th Qtr	FY 201	9 Totals	Total	s Thru FY 2019
Public Assistance	\$	16,338	\$	84	\$ 151	\$ 148	\$ 128	\$	511	\$	16,849
Individual Assistance		1,604		-	-	-	-		-		1,604
Mitigation		1,138		45	60	72	160		337		1,475
Operations		319		-	-	-	-		-		319
Administrative		1,500		16	9	16	9		50		1,550
Total	\$	20,899	\$	145	\$ 220	\$ 236	\$ 297	\$	898	\$	21,797

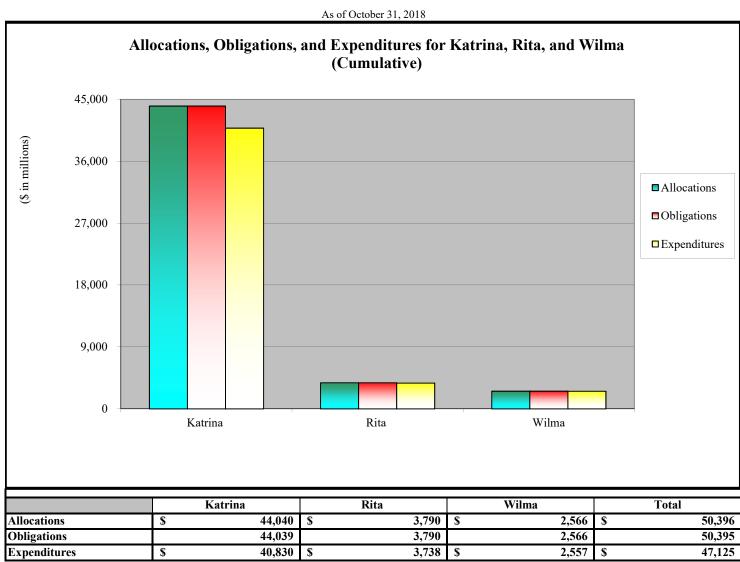
HARVEY	Obligat	nulative tions Thru 2018 ⁽¹⁾	ections/Actual Obligations 1st Qtr	Projections 2nd Qtr	Projections 3rd Qtr	Projections 4th Qtr	FY	2019 Totals	Tota	als Thru FY 2019
Public Assistance	\$	1,021	\$ 214	\$ 268	\$ 300	\$ 217	\$	999	\$	2,020
Individual Assistance		2,830	8	21	14	6		49		2,879
Mitigation		179	14	11	1	23		49		228
Operations		240	2	1	1	2		6		246
Administrative		1,595	173	54	158	42		427		2,022
Total	\$	5,865	\$ 411	\$ 355	\$ 474	\$ 290	\$	1,530	\$	7,395

IRMA	Cumulative Obligations Thru FY 2018 ⁽¹⁾	Projections/Actual Obligations 1st Qtr	Projections 2nd Qtr	Projections 3rd Qtr	Projections 4th Qtr	FY 2019 Totals	Totals Thru FY 2019
Public Assistance	\$ 491	\$ 66	\$ 131	\$ 180	\$ 222	\$ 599	\$ 1,090
Individual Assistance	1,290	14	13	7	-	34	1,324
Mitigation	10	17	31	14	15	77	87
Operations	379	-	-	-	-	-	379
Administrative	1,154	51	55	47	43	196	1,350
Total	\$ 3,324	\$ 148	\$ 230	\$ 248	\$ 280	\$ 906	\$ 4,230

MARIA	Obliga			Obligations Thru		Obligations Thru		Obligations Thru		Obligations Thru		Obligations Thru		Obligations Thru		Obligations Thru		Obligations Thru		bligations Thru		bligations Thru		Obligations Thru		Obligations Thru		ections/Actual Obligations 1st Qtr	Projections 2nd Qtr]	Projections 3rd Qtr	Projections 4th Qtr	FY	2019 Totals	Tota	als Thru FY 2019
Public Assistance	\$	5,284	\$	1,843	\$ 2,407	\$	1,765	\$ 1,779	\$	7,794	\$	13,078																								
Individual Assistance		2,366		94	18		-	45		157		2,523																								
Mitigation		27		-	82		68	126		276		303																								
Operations		5,237		159	24		-	-		183		5,420																								
Administrative		2,729		194	191		395	152		932		3,661																								
Total	\$	15,643	\$	2,290	\$ 2,722	\$	2,228	\$ 2,102	\$	9,342	\$	24,985																								

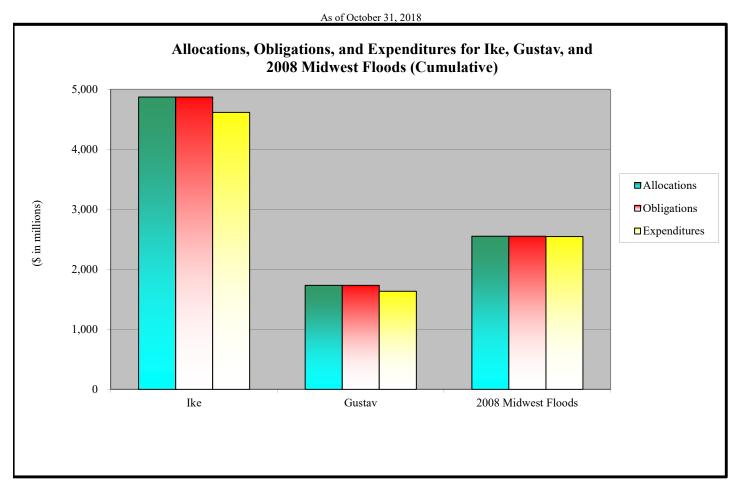
⁽¹⁾ Adjusted for recoveries that occur in FY 2019 against prior-year obligations.

APPENDIX D: ALLOCATIONS, OBLIGATIONS, AND EXPENDITURES



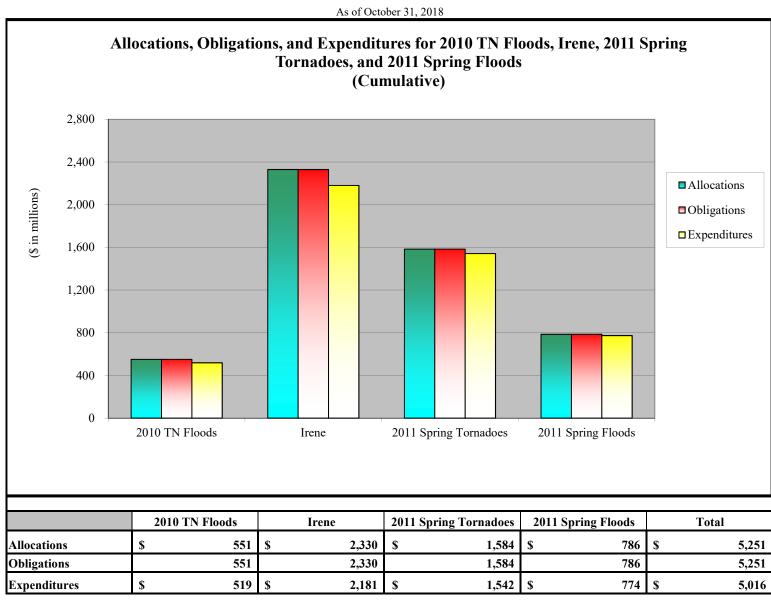
Source of financial information is IFMIS.

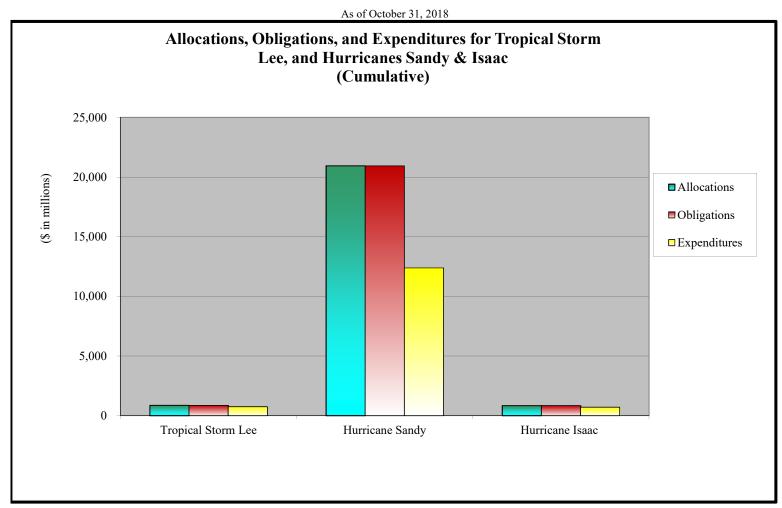
APPENDIX D: ALLOCATIONS, OBLIGATIONS, AND EXPENDITURES



	Ike	Gustav	2008 Midwest Floods	Total
Allocations	\$ 4,873	\$ 1,734	\$ 2,552	\$ 9,159
Obligations	4,872	1,734	2,552	9,158
Expenditures	\$ 4,616	\$ 1,634	\$ 2,548	\$ 8,798

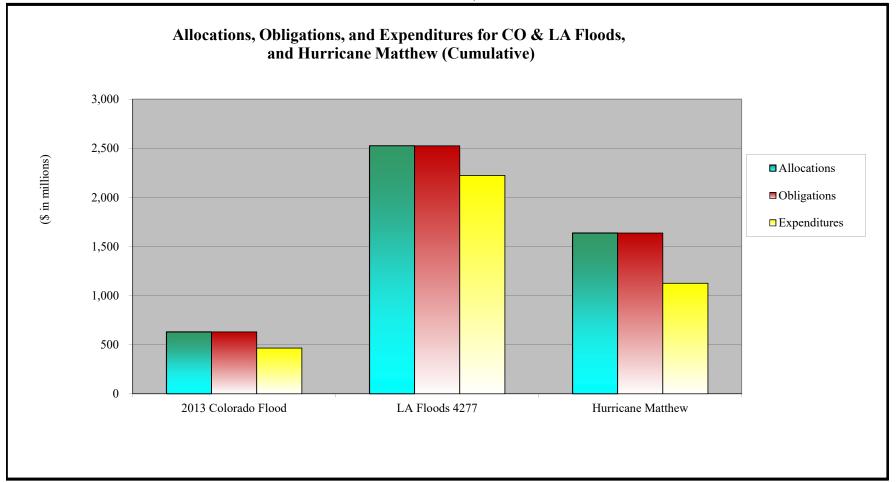
Source of financial information is IFMIS.



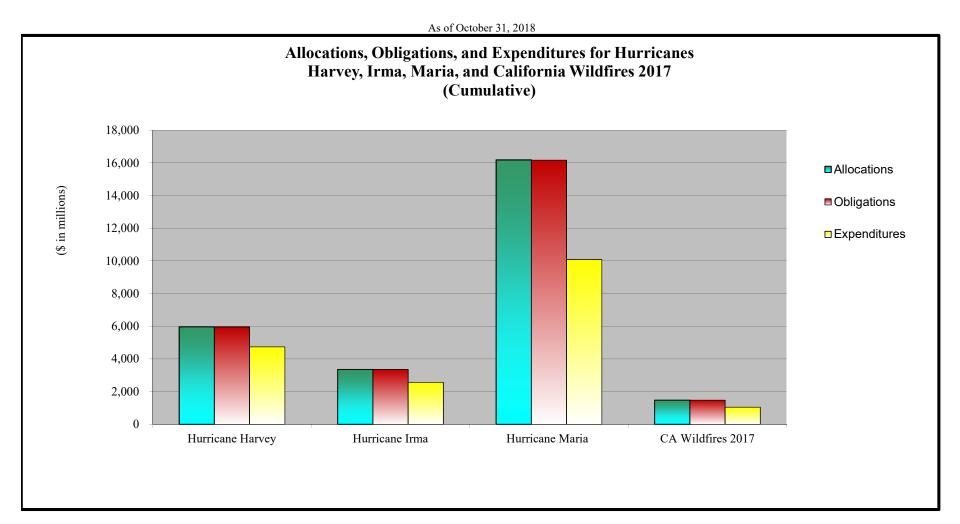


	Tropical Storm Lee	Hurricane Sandy	Hurricane Isaac	Total	
Allocations	\$ 862	\$ 20,949	\$ 840	\$ 22,651	
Obligations	862	20,948	840	22,650	
Expenditures	\$ 756	\$ 12,388	\$ 707	\$ 13,851	

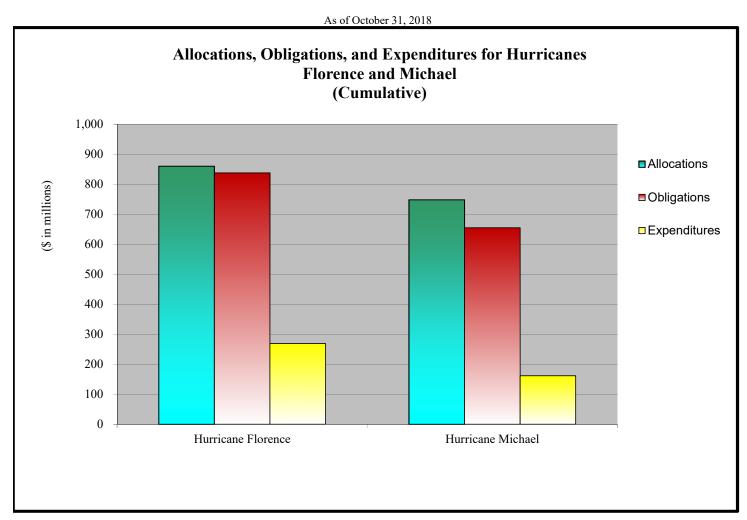
As of October 31, 2018



	2013 Colorado Flood	2013 Colorado Flood LA Floods 4277		Total	
Allocations	\$ 630	\$ 2,526	\$ 1,637	\$ 4,793	
Obligations	630	2,525	1,637	4,792	
Expenditures	\$ 466	\$ 2,224	\$ 1,126	\$ 3,816	

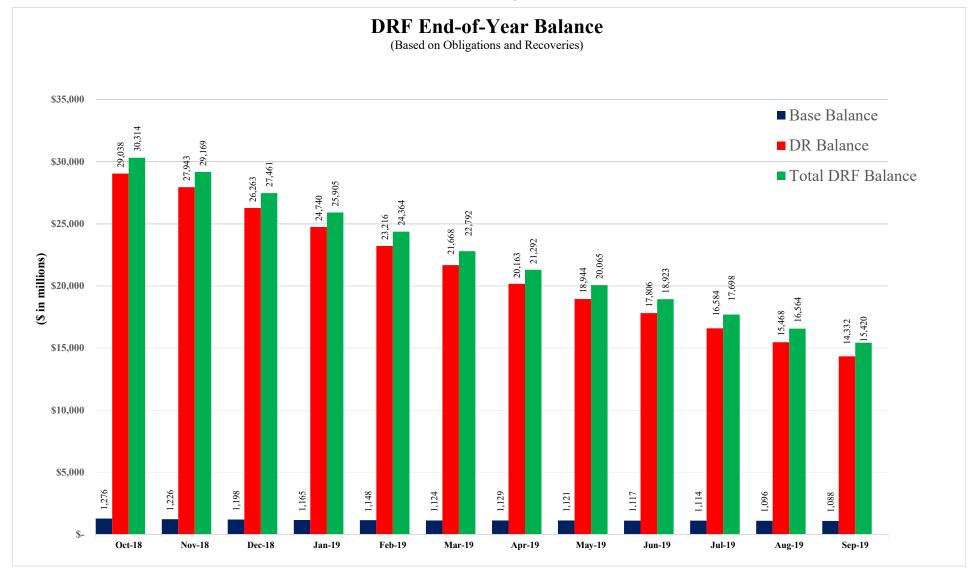


	Hurricane Harvey	Hurricane Irma	Hurricane Maria	CA Wildfires 2017	Total	
Allocations	\$ 5,965	\$ 3,357	\$ 16,183	\$ 1,481	\$ 26,986	
Obligations	5,959	3,354	16,166	1,478	26,957	
Expenditures	\$ 4,739	\$ 2,565	\$ 10,094	\$ 1,048	\$ 18,446	



	Hurricane Florence	Hurricane Michael	Total
Allocations	\$ 860	\$ 748	\$ 1,608
Obligations	838	655	1,493
Expenditures	\$ 269	\$ 162	\$ 431

As of October 31, 2018



DRF End-of-Month	Oct-18	Nov-18	Dec-18	Jan-19	Feb-19	Mar-19	Apr-19	May-19	Jun-19	Jul-19	Aug-19	Sep-19
Base Balance	\$1,276	\$1,226	\$1,198	\$1,165	\$1,148	\$1,124	\$1,129	\$1,121	\$1,117	\$1,114	\$1,096	\$1,088
DR Balance	29,038	27,943	26,263	24,740	23,216	21,668	20,163	18,944	17,806	16,584	15,468	14,332
Total DRF Balance	\$30,314	\$29,169	\$27,461	\$25,905	\$24,364	\$22,792	\$21,292	\$20,065	\$18,923	\$17,698	\$16,564	\$15,420

APPENDIX F: FY 2019 DRF Bridge Table

FY 2019 DRF Bridge Table

		FY 2019 Total	l Obligations (\$ i	in millions)		Changes from Baseline	Month-to-Month Change
* FEMA		Current	Previous				
		Month as of	Month as of	Change from	Change from		
Event	Baseline*	Nov-18	Oct-18	Baseline	Prior Month	Cause/Reason	Cause/Reason

NOT INCLUDED AS THIS IS THE FIRST REPORT OF FY 2019